Kavo UNIQA

The new premium compact class.



YOUNIQUE - because it's all about you.

The modern dental practice is more than simply a place for dental treatments.

dentist - design, equipment, service and the type of consultation and treatment give the practice its unique signature. The very personal ideas of worklife balance, efficiency and enjoyment also fill the treatment rooms.

Patients today also expect more than just the status KaVo uniQa – when dental excellence quo – they want to feel understood, comfortable and safe.

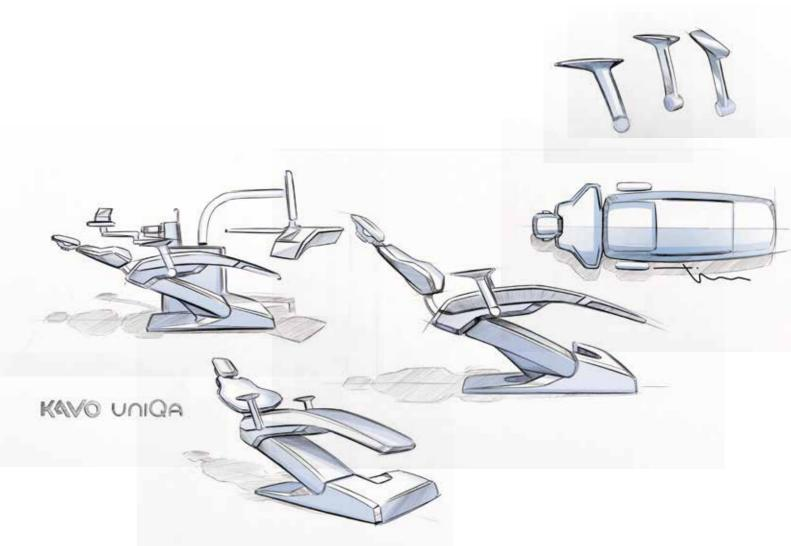
At the heart of the practice, the KaVo uniQa meets these needs with perfect precision – from both a technical and an emotional standpoint. Intelligent It's an expression of the individual personality of the features plus KaVo's signature precision and overall high quality support successful everyday treatments in the long term. And at the same time the KaVo uniQa leaves enough space for the individual expression of its owner and underlines the dentist's incomparable uniqueness.

becomes personal.



THE REAL KaVo IN ITS MOST BEAUTIFUL FORM.

Design, precision, technology and usability down to the smallest detail – the new KaVo standard is one of a kind.





Intelligent, unique products can only be created with clear goals, a strong passion for the cause, a consistent focus in the right areas and a large dose of team spirit. Products that meet the demands of the modern dental practice. Products that give you joy. Products like the new KaVo uniQa.

Armin Imhof, Chief Technical Officer of KaVo, and Jürgen Hinderhofer, Designer and Managing Director of SLOGDESIGN, hold a moderated discussion to chat about what exactly makes the new KaVo uniQa unique – and they an offer exciting look behind the scenes of the development and design work.



In your opinion, what makes the new KaVo uniQa a "real" KaVo treatment unit?

Armin Imhof (AI): First and foremost, Real KaVo is represented by precision, user-friendliness, value, reliability and, of course, a certain degree of digitisation. A KaVo product is a piece of working equipment at the highest level – something we have emphasised with our new KaVo uniQa treatment unit.

The name uniQa claims to be unique and unmistakably special. Which key aspects would you like to emphasise in this context? Al: With the uniQa, we have brought the premium level into the medium price segment. The features of our new treatment unit used to only be available in the higher-price segment. We focused on four central topics during development: the patient chair, the hygiene functions, the touch controls and of course the design. These four aspects largely determine the uniQa's unmistakable character. And of course the KaVo-typical workflow was also part of our focus as we strive to avoid dentists having to make unnecessary changes to familiar and wellfunctioning processes. Jürgen Hinderhofer (JH): At the design level, it was primarily about offering more technology in an even more compact setting. For example, we have designed a revolving bevel on many components that reduces the volume and models precise edges. This gives the product a high degree of individuality and visualises the well-known KaVo precision.

AI: Basically we can say that despite the numerous technological features, we have developed an intuitive, intelligent, easy-to-use concept and combined this with high-quality design and clear, compact design language. And in the process, the premium functionality and tried-and-tested systems were adopted in the sense of an evolution; new developments and innovations were cleverly implemented. The overall package is simply unique – from both a technological and design perspective.

Time is a valuable commodity – this is no different in dental practice. An efficient workflow and good usability are important criteria for a treatment unit. How do you deal with these topics at KaVo?

AI: At KaVo, we see it as our responsibility to find smart answers for our customers to questions about efficiency. We watch closely how practice teams work and try to make your life easier. One example of this is the magnetic closures for inserting hygienic fluids: the uniQa uses a magnetic system to centre and insert the covers. These are features that not only make the process easier and faster, but they are also simply fun. And in the end, it is precisely these little details that mean the most.

JH: Let's not overlook the hygiene aspects – avoiding joints or edges that are difficult to clean concern the design team and keep them busy during the entire process. In the end, it is always the sum of all well-designed details that result in a successful, harmonious overall picture. That is also part of the quality.

You mentioned quality. From your point of view, what makes good quality and how is this reflected in the KaVo uniQa?

JH: In addition to the usability and hygiene issues mentioned, along with the technical features, the way the products feel naturally also plays a role. For example, how do the surfaces or the instruments feel when I take them out of the holder? How does the upholstery material feel? Rather than cold and uncomfortable, the uniQa upholstery feels warm and velvety to the touch. When it comes to the feel of the products, high quality can be felt in the truest sense of the word. So when it comes to the choice of materials, functionality and longevity circle back around to meet value and design. The cover also needs a scratch-resistant, chemical-resistant and UV-resistant material in order to avoid yellowing.



ARMIN IMHOF

77 The overall package is simply unique – from both a technological and design perspective.



JÜRGEN HINDERHOFER

The fact is: sustainable, long-lasting products require exceptionally high-quality materials. This is how KaVo quality is created down to the last detail.

> The quality of the materials under the cover also plays a key role - for example, high-quality cast aluminium parts have been used here.

Al: Yes, that's right. Longevity and precision are the result of a high quality product. Longevity ensures a phenomenally good price-performance ratio and as little downtime as possible. Precision makes day-to-day work easier, because for work steps that are repeated hundreds of times a day, precise functionality is the be-all and end-all. The workflow and its ergonomics must also function easily and reliably. A treatment unit stays in a dental practice for up to 20 years - and we want it to bring you joy every day while meeting the high expectations of the practice team.

The subject of customisation is becoming more and more important. To what extent does the demand for individuality influence the design?


JH: Individualisation and individuality can be reflected very well in the design. Individualisation is related, among other things, to the topic of colour. Colour is an important design element and gives rooms their own basic mood. Warm tones have a different effect than cold or pastel hues. We are increasingly aware that consistent colour concepts are implemented in dental practices or that different practice rooms have their own colour concept that sets them apart from other rooms. Here, too, there are many different approaches for implementing your own individual ideas and preferences. But a KaVo uniQa always fits into the picture and can be visually individualised through the choice of upholstery or paint colours.

AI: That's exactly the point. More and more dentists are developing a well thought-out concept for their practices, and the treatment units must be integrated into those concepts. These can be colour concepts, but can also carry special themes such as "tranquillity" or "nature". The uniQa symbolises the uniqueness and individuality of every single dentist - physique and working methods differ from person to person. In accordance with this, there are also numerous options for flexible configuration of the uniQa based on your own preferences. As a premium manufacturer, we have to offer suitable products that meet these requirements for modern practice and modern dentistry.

ARMIN IMHOF

11

As a premium manufacturer, we have to offer suitable products that meet the requirements of modern practice and modern dentistry.





In addition to the dentists, the focus is also moving more and more to the patient. How does the design of a treatment unit affect the patient?

JH: Good design is uncompromising, unobtrusive, honest and thought out down to the last detail. In the end, these attributes always reach the patient. The KaVo uniQa is pleasantly comforting and exudes trust. The consistent, clear design certainly has some sort of psychological effect.

AI: That is exactly what it's all about. It's about taking a highly complex product with thousands of functions and giving it a simple, pared-back appearance. So it seems more like a piece of furniture. You can clearly see this on the patient

chair, which looks very sleek and tidy - there are no screwed-on elements, for example, but it still has countless functions. And that was the goal: not to be deterred by a military-like design, but to create moments of well-being through the visual appearance.

what would they be?

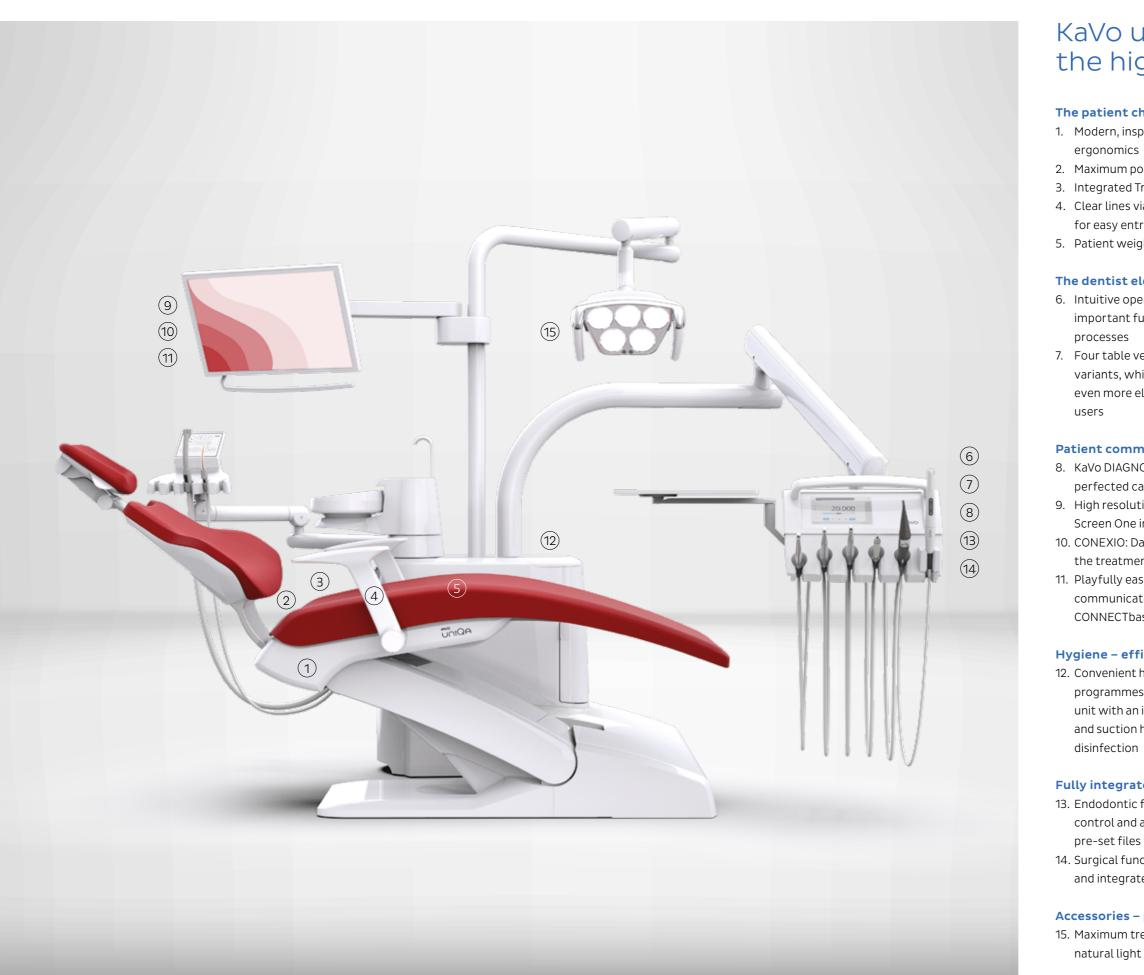
Al: Outstanding ergonomics in their most beautiful form sums it up for me: the KaVo uniQa is a premium tool with a phenomenal appearance. For me, these two characteristics, ergonomics and design, are also fundamentally the main distinguishing features of a KaVo treatment unit.

8 | Interview

11

Finally, if you had to describe the KaVo uniQa in a maximum of three sentences,





KaVo uniQa the highlights:

The patient chair - ergonomically perfected

- 1. Modern, inspiring, compact chair design for maximum
- 2. Maximum position of 830 mm and minimum position of 350 mm
- 3. Integrated Trendelenburg movement for your patients
- 4. Clear lines via the curved segment with armrests on the side
 - for easy entry and exit
- 5. Patient weight up to 185 kg

The dentist element – touchingly simple

- 6. Intuitive operating concept with quick and direct access to all important functions for time-saving and seamless treatment
- 7. Four table versions: from the compact TM, S table and cart variants, which are also suitable for left-handed users, to the even more elegant and ergonomic T-table for right-handed

Patient communication – direct display

- 8. KaVo DIAGNOcam Vision Full HD: 3-in-1 intraoral camera for perfected caries diagnosis in full HD
- 9. High resolution screens: KaVo Screen HD in 22 inches and KaVo Screen One in 19 inches
- 10. CONEXIO: Data interface for access to patient data directly on the treatment unit
- 11. Playfully easy and network-independent patient
 - communication with the self-sufficient version KaVo CONNECTbase

Hygiene – efficiently automated

12. Convenient hygiene procedures: integrated rinsing programmes, DEKAmat and OXYmat as well as the hygiene unit with an integrated, removable adaptor for instrument and suction hoses for time-saving, automated cleaning and

Fully integrated endodontic and surgical functions

- 13. Endodontic functions with three different modes for file control and an expandable file database with almost 200
- 14. Surgical function: small and comfortably light surgical motor and integrated saline pump

Accessories - perfectly combined

15. Maximum treatment comfort with KaVoLUX 540 LED thanks to natural light and a uniform light field

JUST FOLLOW YOUR INTUITION.



Find your way around easily and quickly with the self-explanatory user interface on the dentist element with high-quality glass touchscreen. And you can look forward to a smooth, quick and relaxed workflow.

More freedom – for more individuality

The "one-size-fits-all principle" is a thing of the past: your treatment unit should be as individual as you are. Tailor your KaVo uniQa equipment to your own personal requirements - down to the last detail. Thanks to the flexible instrumentation, this is done in a snap: equip the dentist and assistant element to fit you and your team's exact needs. Many functions can be individually adjusted to the practitioner, such as the name, the types of treatment or the direct key assignment on the home screen. And should your treatment focus shift... no problem. Adjustments can be made at any time. For example, upgrading

from five to six racks or retrofitting endodontic and surgical functions are possible changes.

More comfort – for more pleasure

Get comfortable: using the touch display or foot control, you can conveniently access any function or parameter on the integrated special devices that you need during treatment at any time. On the dentist element, you have all the information at a glance at all times. You can also program your individual treatment processes at any time as you wish. Find the position for your dentist element that is comfortable for you.



Sitting or standing. Alone or with assistance. Table, cart or swing arm version. This way you always have everything within reach.

More connectivity for more flexibility

Using the USB interfaces, you can easily connect additional devices whenever you want. In a matter of seconds, the uniQa treatment system automatically recognises what you have connected. So you can kick back and embrace the future.

The uniQa user interface in three words: clear, hygienic, efficient.

Everything in its proper place

Whether with five or six instrument racks: each position can be flexibly configured according to your wishes. Or you can simply upgrade from five to six racks later. This is also easily done with the new KaVo uniQa.

Everything saved in one place

Intelligent data memory: quickly and reliably retrieve saved parameters for up to five treatment types for each instrument. For up to six practitioners – the KaVo uniQa makes it possible.



Everything at arm's reach

Sometimes an upgrade is in order: with the T version, comfort and convenience take on a whole new meaning as the handling and accessibility of the dentist element become even easier with the T table for right-handed users. The large tray offers more storage area, and the handle on the dentist's element is removable and also available as a sterilisable version. It's a whole new level of convenience with the KaVo uniQa.

Everything in sight

Fast and easy operation thanks to the intuitive touch display: remove an instrument and all the important information will be displayed at a glance. So you can stay fully concentrated.

Special smart functions not just for specialists.

| | Profil 1 | Speichern X | ធ |
|---|----------|----------------|----|
| | K3 | Auto Reverse 💙 | Ø |
| 1 | 3,00 | 350 | C0 |
| | | 1100 | B |
| | ٥ ٥ | # 0 O | ٢ |

It's what's inside that counts the endodontic function

Thanks to the integrated endo-functions, you'll save on the purchase of an expensive endodontic device: with three different modes for file control and the integrated file database with almost 200 preset files, you can configure, call up and save all important parameters such as translation and torque values directly on the dentist's element. New additional files can be added at any time. This is an endodontic package that is thought out from A to Z.



This is how powerful light can be the S600 LED surgical motor

The KaVo S600 LED surgical motor has it all: 28% lighter and 20% shorter than its predecessor, it is one of the lightest and smallest surgical motors on the dental market. Pretty strong, that little one.

Effective relief and comfort during surgical treatments the saline pump integrated directly on the dentist element and the holder for the saline solution make it possible. That is 360° of surgical functionality.





Oh so bright - the clever surgical option

If you also choose to equip your KaVo uniQa with the KaVo INTRA LUX S600 LED, you'll enjoy unlimited access to all the functions of a modern surgical device in combination with the KaVo surgical instruments and the saline pump integrated on the dentist's element. This makes your work as comfortable as possible.

Holistic in design with an integrated saline pump

KEEP A HEALTHY POSTURE.



Prevent health problems and pain with the KaVo uniQa. Practice your art with as little stress as possible and with a healthy posture. Experience the freedom of natural, intuitive processes. And enable your patients to lie comfortably and relaxed at any time. Because health is the greatest good.





Show your greatness

The KaVo uniQa is as flexible as you are individual. Adjust your uniQa not only to your personal requirements and habits, but also to your height. The height of the patient chair can vary between 350 mm and 830 mm, ensuring optimal ergonomic conditions, regardless of whether you perform treatments while sitting or standing. So you can show off your true greatness.

Enjoy your newfound freedom

Now you can move more freely with increased legroom. There's all the space you need under the KaVo uniQa patient chair. You can also position the foot control wherever it's comfortable for you - the compact design of the patient chair and the chair step plate make it possible. For a healthy and relaxed workday and easy access to your patients. For that fantastic feeling of freedom.



The best position ever

The patient positioning of the KaVo uniQa according to Trendelenburg is both comfortable and ergonomic in every treatment position: the footrest inclines and rises automatically to match the inclination of the backrest. This combined movement prevents compression or extension of the patient's back while the backrest is being readjusted. The elevated leg position supports circulation. So you're literally always in the best position.



Perfectly positioned

Depending on the indication or patient size, find the perfect position with the flexible reversible upholstery and the two-joint headrest, allowing your patients to lie in an optimal position and helping you work in a relaxed, concentrated and ergonomic position. Good for you. Good for your patients.

It's all in your head

With the infinitely adjustable tilt angle of the headrest, you can adjust the headrest and thus the position of the head and the mouth. Your patients lie completely relaxed on the comfortable head cushion, and you have permanent and optimal access to your work area. Because comfort starts with the head.



Optimised backrest progress: Optimal working posture and ideal access to the patient's mouth.

Left or right? It doesn't matter!



Get in and out, sure but go easy

The KaVo uniQa armrests make it easier to get in and out of the chair as they can simply be swivelled downwards. At the same time, they offer support and safety during the treatment without you as the practitioner having to forego maximum freedom of movement. That means optimal comfort for you and your patient from now on.



Everything at arm's reach: quick-to-use twojoint headrest with push button and a rotatable head cushion.


> The KaVo uniQa stands for individuality and flexibility. So it's only natural that it's available as both a left or right-handed option. No matter how you decide today, you can always change your mind later. That is investment security à la KaVo.

Ergonomically correct from head to toe

Every move is perfect

Enjoy how good it feels to be able to work in an even more relaxed atmosphere with ideal gripping paths. Whether you are practising alone or with your assistant, the dentist element of the table, cart or swing arm version as well as

the tray holder and assistant element can be positioned appropriately according to your wishes, thanks to the large range of motion. The maximum extension length of the instrument hoses of 90 cm and the low table height of 45 cm provide plenty of freedom for treatment with the swing arm version.



90 cm

Your assistant has everything within reach

The KaVo uniQa assistant element is equipped with a capacitive touch panel and a clear user interface. All central chair, hygiene and operating light functions are available directly and quickly. Instruments can be positioned easily and accurately according to individual habits and preferences. The removable instrument tray ensures optimal hygiene. In addition, the flexible height adjustment and the large swivel range - the assistant element is ergonomics at its finest.

The perfect foot control

Got your hands full during treatment? No problem with the KaVo uniQa. From now on you can easily control all functions and integrated devices with your foot. This also applies to your CONEXIO system software. And by the way, there's also less risk of cross-contamination. Also available as a wireless version for even more flexible placement. So you're in full control.



An efficient workflow means one thing: finding the shortest path possible.



The central starting point

The mainstay for your optimal workflow? The KaVo Centro support system. All important devices are sensibly and ergonomically arranged in one place - so the clever system becomes the centre of your treatment processes, gripping paths and movement sequences. The short-distance principle means you'll always have everything you need in reach. When converting and upgrading to other devices and future technologies, you will enjoy absolute flexibility. Thanks to numerous adaptors, devices and components can be exchanged quickly and easily. For you, this means you can enjoy your optimal workflow with the KaVo uniQa - because what could be better than the feeling of having everything under control?



Can be individually equipped for customised work – the KaVo Centro support system



Intraoral X-rays are always within reach.

Simply install a suitable intraoral X-ray on the light mounting pole with an adaptor and you can take X-ray images that are optimally adapted to the radiological indication directly at the treatment unit - high-precision, timesaving and right next to the patient. It couldn't be easier.

OPTIMAL PATIENT COMMUNICATION AT YOUR FINGERTIPS.



Use the power of images – explain to your patients in detail about the necessary therapy measures, using high-resolution image findings and images in brilliant colour reproduction for patient communication.

KaVo ERGOcam One – small camera, really big impact.

Help your patients understand the dental situation with perfect images offering great depth of field and excellent colour reproduction. The easy-to-use KaVo ERGOcam One provides you with the perfect image at any time. The camera makes it possible to display a sharp image at a distance of 10-25 mm. The shutter release can be triggered by hand or with the foot control.



KaVo Screen HD – the perfect choice in Full HD • Full HD true flat screen • Aspect ratio: 16 : 9 • Screen diagonal: 22 inches • Two digital inputs for microscope and PC



Show your patients what you've got

Impress your patients with sharp images. The KaVo screens offer you features such as high-resolution image quality, compelling contrast values and brilliant colour reproduction. They are optimally matched to all functionalities of the imaging devices such as cameras or microscopes. For the highest level of hygiene, the screen has a protective glass pane, small gaps on the housing and can be adjusted with one simple hand gesture. Isn't that sharp?

KaVo Screen One – the high-quality version in HD

- HD true flat screen
- Aspect ratio: 16 : 9
- Screen diagonal: 19 inches
- Two digital inputs for microscope and PC

DIAGNOcam Vision Full HD. Innovation in its most beautiful form.

Imagine a camera that provides you with three clinically-relevant images for your caries diagnosis - brilliantly sharp at all times and delivered in less than a second. Now it's possible: with the DIAGNOcam Vision Full HD.

Triple diagnostics with one click

Regardless of whether intraoral, transillumination or fluorescence images: The DIAGNOcam Vision Full HD has everything in one device.

Operation via customisable touch panels

The two touch panels on the top and bottom of the camera allow for easy images of the upper and lower jaw. In addition, the functions can be freely adapted to your personal way of working and to suit left or right-handed users.

Light as a feather and perfectly balanced

The low weight and the perfect balance of the camera enable ergonomic handling and fatigue-free work.

Combinable imagery modes All images in full HD

You choose whether you want to take an intraoral, transillumination or fluorescence images - or whether you want to combine two or three

Thanks to the HD resolution of 1920 pixels by 1080 pixels, all images taken at any time will be displayed with brilliant sharpness.

Release when desired

As an alternative to the touch panel or the mouse on the PC, the image can also be taken quite conveniently with the optional foot control.



Intraoral images

See more, show everything: Three-in-one diagnosis at the click of a button Intraoral images for the first visual caries diagnosis, deep insights into the tooth structure through the transillumination technology and fluorescence images - all with just one single image in real time

One tip for the entire workflow

and in full HD resolution on your screen.

You can also use the tip for transillumination images for all other exposure modes. Thanks to the tip's patented design, you'll no longer waste time switching attachments between shots.

Obviously simple operation


The integrated LED shows the camera's status: white for "in operation", blue for "standby", and red for "error".

Permanent autofocus

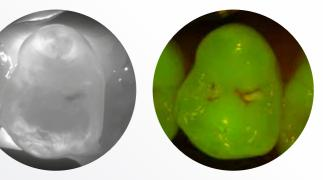


Jochen Kania

Dentist



exposure modes.



Transillumination images

Fluorescence images

"Many cameras offer an auto focus function. But it usually takes too long for the image to focus well enough for a clinically-relevant image. The permanent auto-focus function of the DIAGNOcam Vision Full HD is quite different: it is always on without having to press a button. It's automatically focused at all times - I get a sharp image immediately, without the wait.

The result is a feast for the eyes: it's nearly impossible to take a picture that is not perfectly sharp - in full HD quality. And that applies regardless of whether the DIAGNOcam Vision Full HD is used as an intraoral camera, for transillumination images or in fluorescence mode - or whether all three modes are combined in one image."



The new foundation for your patient communication – integrated, simple and efficient.

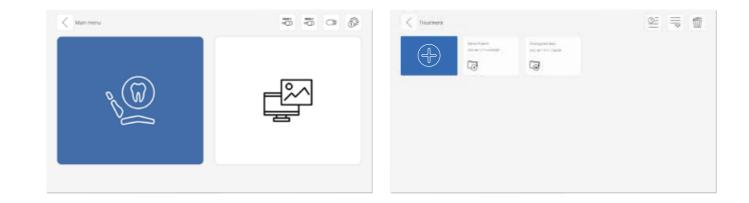
KaVo CONNECTbase offers an innovative, easy patient communication workflow – you can use KaVo CONNECTbase to inform your patients about their dental situation on your KaVo uniQa; there's no need to install any additional software. Just connect your camera and get started straight away. The images are displayed directly on the treatment unit's screen and can be compared with past saved images.

The plug-and-play principle – smooth processes made easy

By using the cameras on the KaVo uniQa unit, you have instant access to your camera images and can then export them via USB.

Interested in accessing other sources? No problem. By simply switching directly on the uniQa dentist element, various HDMI sources can be displayed on your treatment unit's screen.

Operation via the touch display or the foot control of your treatment unit is just as easy, so there's no need to leave your workplace during the treatment, or to interrupt your process unnecessarily.





Make your treatments a real experience

Make waiting times easier and, if needed, create a welcoming distraction for your patients using visual entertainment right on your KaVo uniQa treatment unit. A great selection of media, including a customisable welcome screen or screen savers with a large selection of photos or slide shows will appeal to your patients, both young and old. Of course, you can also use your screen to promote your own topics of interest or simply share relevant information – in true KaVo uniQa style.

| < Ny Serversawi | | | | |
|-----------------|-----------|--------|-------|--------|
| Ĺ | Abstract | City | Color | Dental |
| Kids | Landscape | Nature | | |
| | | | | |
| | | | | |

Various themes are available for your screen background to match the design of your practice.





CONEXIO connects what belongs together.

A unique KaVo operating philosophy makes it possible: CONEXIO paves the way for more efficiency in everyday practice. The KaVo software combines patient management software, 2D X-ray image archive and intraoral live images and offers fast, intuitive access. Access all patient data directly on the touch display of the KaVo uniQa. So you'd like to add more data? No problem. Best of all:

They are assigned directly to the patient record.

Helpful for your diagnosis – Informative for your patient

Use the opportunity to select and compare images from different sources. All you need to show your patient is the dentist element of your KaVo uniQa – without any keyboard, mouse, tablet or PC.



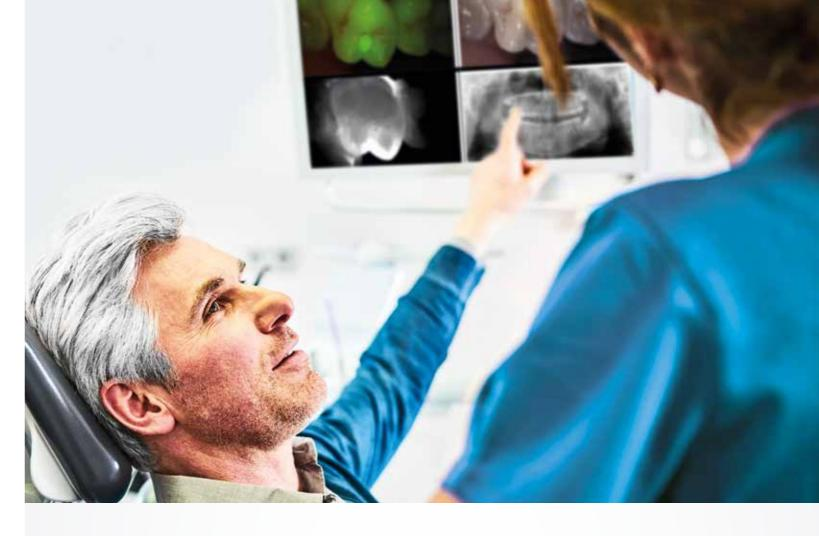


Perfect overview: The clinical monitoring status

Each image can be assigned to a tooth when the findings are recorded. You can set a clinical monitoring status from "healthy" to "critical". The comparison mode gives you the option of carrying out a progress check with older images of the tooth or images from other sources while the diagnosis is still in progress.

A sound treatment concept

With CONEXIO everything is exactly where you need it: directly on your KaVo uniQa dentist element. The user-friendly user interface via the uniQa touch display guarantees full access to the patient file. And in case you don't have a free hand: all central CONEXIO functions can also be controlled and activated using the foot control. Very convenient and hygienic.



Comparison of KaVo patient communication systems

| | KaVo CONNECTbase | KaVo CONEXIO |
|--|---|---|
| Product description | Autonomous system – | Software installation on |
| | integrated in your KaVo uniQa | the back-end PC |
| Software installation on PC necessary? | No | Yes |
| Automatic integration of your | No (available at a later date) | Yes |
| practice management software | | |
| Dental scheme and clinical monitoring status | No | Yes |
| Availability of media (e.g. screen saver, KaVo | Yes | No |
| topics, welcome screen) | | |
| Source switching directly on the dentist element | Yes (2 x HDMI) | No |
| of the treatment unit | | |
| Images are displayed directly on the treatment | Yes | Yes |
| unit screen | | |
| Image comparisons with past images | Yes | Yes |
| Automatic image transfer | Yes | Yes |
| Operation | Dentist element touch display | • Dentist element touch display |
| | Treatment unit foot control | Treatment unit foot control |
| | | PC (mouse, keyboard) |
| Connection cameras | • KaVo ERGOcam One | • KaVo ERGOcam One |
| | KaVo DIAGNOcam | • KaVo DIAGNOcam |
| | \cdot KaVo DIAGNOcam Vision Full HD | KaVo DIAGNOcam Vision Full HI |
| Remote access + update treatment unit | Yes (LAN) | No |
| | | |


HYGIENE MADE EASY.



Cleaning your KaVo uniQa is very easy: simply remove important components for disinfection. All surfaces are easy to clean and the rinsing of the instruments as well as the cleaning and disinfection of the suction hoses is automated. This keeps you safe on all levels.



Handles, instrument trays, cuspidors, swing arm bars and silicone mats are easy to remove and disinfect. To prevent dirt from entering your treatment unit, all upper and lower parts of the housing are completely enclosed. The suction filters can be changed easily and safely thanks to the hygienic handle.



When practical intelligence meets safer hygiene.

Depend on the reliable, automatic cleaning and disinfection of suction and instrument hoses. The hygiene unit is integrated in the device body of the KaVo uniQa. Here you can connect both suction hoses and instrument hoses very easily and with little effort. The hygiene unit can be removed and thermally disinfected.

The power of water

Purification with the power of water. With the KaVo uniQa, the automated HYDROclean programme for effortless cleaning of the amalgam separation, suction and drainage systems is automatically combined with the instrument rinsing programmes. This helps you avoid downtimes and costs for the maintenance of your treatment unit.

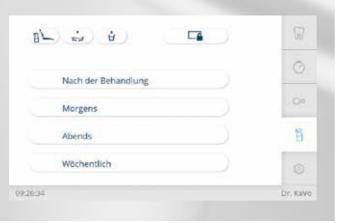


So germs don't stand a chance

Protect your KaVo uniQa's cables from contamination. The water block with free water inlet meets the DVGW standard's strict requirements. In addition, permanent germ reduction with KaVo OXYGENAL 6 ensures that no microorganisms spread during normal practice operation. With the intensive germ reduction

Automatic flushing programmes according to RKI guidelines

Minimise risks in accordance with RKI specifications - with the preprogrammed cleaning programmes, reprocessing your KaVo uniQa becomes child's play. Whether in the morning, after each treatment, in the evening or weekly. The hygiene tab explains step by step how to prepare the unit. The programmes then take care of rinsing and cleaning by themselves. programme ("Weekly" cleaning programme) you not only protect your patients from microorganisms that can form during stagnation times such as on weekends or during closed periods, but you also ensure that the cooling and rinsing fluids are of perfect quality. For safety at all times.



Protected water supply system

Protect your water supply system with the anti-suckback retraction on KaVo instruments and motors. This function prevents contaminated spray water from being drawn back into the treatment unit.



For the standardised, effective cleaning and germ reduction of the suction channels, the DEKAmat has the DEKASEPTOL bottle integrated into the device body. The permanent and intensive germ reduction of patient water with the OXYmat works just as effortlessly, because the OXYGENAL 6 bottle is also placed in the device body. The respective agent is automatically dispensed in the perfect dosage. This eliminates the labour-intensive and timeconsuming manual processing and the risk of incorrect dosing. In addition, contact with the chemicals is avoided.



Save time with the ready-to-use mixed KaVo DEKASEPTOL Gel. The gel, which can be used directly, wets suction hoses and systems and adheres to the critical points instead of simply being flushed through.



ONE-OF-A-KIND **ACCESSORIES &** EQUIPMENT.



Make your KaVo uniQa your personal, one-of-a-kind tool: combine accessories individually with the mix and match principle - for more individuality and fun at work.



Power and performance, optimally balanced

precision and without getting tired.

Practice what you preach

When it comes to instruments, you shouldn't settle for less than the best: The KaVo MASTERmatic series covers all areas of application, offers you the best view and optimal access to caries - giving you the freedom to consistently provide treatment with the highest quality and precision. Especially in combination with the extremely compact, lightweight and smooth-running INTRA LUX KL 703 LED micromotor, thanks to SMARTdrive, you can work with particular efficiency and free from fatigue over the entire speed range of 100 to 40,000 rpm.



With the PiezoLED ultrasonic scaler, dental cleaning can be done with the highest precision and in a time-saving manner: linear oscillating titanium sonotrodes ensure particularly effective treatment. Teeth and gums remain untouched even in filigree areas, as circular light emissions allow you an optimal view. Thanks to the lightweight, ergonomic design, you can work with extreme

The KaVo SONICflex is the universal genius for almost all indications: thanks to its diverse possibilities, it could be one of your most widely used instruments: with over 50 tips that can be changed with just one single twist, it is perfect for all areas of application, such as prophylaxis, endodontics, periodontology, minimally invasive caries therapy, surgery or dissection.

Perfect light for a perfect view.

Operate the KaVoLUX 540 LED via the intuitive dentist element or via the contactless gesture control. Switching on and off is also possible with your KaVo uniQa's automatic positions. Optimally tailored to your uniQa, the KaVoLUX 540 LED is fully compliant with hygiene requirements, and offers the highest KaVo quality, a long service life and maximum treatment comfort.



15,000 lux and optimal work

A common problem: if the operating light is not dimmed, composite often hardens too quickly. But that's not the case with the KaVoLUX 540 LED. The innovative COMPOsave™ mode (compatible with light-activated restoration materials) filters out all blue components of the light, slowing down the hardening of the filling material. In this way, light-curing materials can be processed slowly without having to dim the light. With a brightness of 15,000 lux you always have optimal visibility for ideal treatment and excellent results in series.

Natural light of the highest quality

Contact-free operation





A perfect fit.

For you as a dentist it is particularly important to adopt a permanently ergonomic, healthy and comfortable posture in every treatment situation. Nothing affects your posture as much as the work chair you sit on every day. The KaVo PHYSIO Evo and Evo F are precisely tailored to the needs and workflows of dentists and assistants.



An exceptional concept

The KaVo PHYSIO Evo treatment chair has been awarded the seal of approval from the "Healthy Back Campaign" (AGR) association. An independent, multidisciplinary Expert Commission bases this award on strict ergonomics and health test criteria.



Ergonomics and comfort down to the last detail

Thanks to separate adjustment functions, adjusting the seat and backrest individually to suit your body's needs and your treatment style is a breeze. The back and seat cushions of the KaVo PHYSIO Evo are ergonomically shaped. The centred elevation in the seat cushion offers a stable fit and prevents slipping even with quick, short rolling movements. The rounded thigh support gives you plenty of freedom of movement. Thanks to the spring-supported backrest, your back muscles, especially in the lumbar vertebra region, are permanently and actively supported and thus protected at all times. Smooth work processes and the greatest possible seating comfort are therefore an obvious must for every treatment - for your health and a stress-free work environment.



Equipment options

| | TM | S | С | Т |
|---------------------------------------|----|---|---|---|
| Patient chair | | | | |
| Soft cushion | ٠ | • | ٠ | ٠ |
| RELAXline soft upholstery | - | - | - | - |
| Backrest | | | | |
| Progress (optimised) | ٠ | • | • | ٠ |
| Headrest | | | | |
| 2-joint with rotary knob | ٠ | • | • | ٠ |
| 2-joint with pushbutton | 0 | 0 | 0 | 0 |
| Comfort head cushion | 0 | 0 | 0 | 0 |
| Armrest | | | | |
| Left | 0 | 0 | 0 | 0 |
| Right | 0 | 0 | 0 | 0 |
| Dentist element | | | | |
| Touch display | • | • | • | • |
| SMARTdrive | • | • | • | • |
| 5 instrument holders | • | • | • | • |
| 6 instrument holders | 0 | 0 | 0 | 0 |
| Removable instrument holder | ٠ | • | • | ٠ |
| Turbine hose | 0 | 0 | 0 | 0 |
| INTRA LUX Motor KL 703 LED™ | 0 | 0 | 0 | 0 |
| Integrated torque control (endo) | 0 | 0 | 0 | 0 |
| PiezoLED™ ultrasonic scaler | 0 | 0 | 0 | 0 |
| SONICflex [™] sonic scaler | 0 | 0 | 0 | 0 |
| Triple-function handpiece | ٠ | ٠ | ٠ | ٠ |
| Multi-function handpiece | 0 | 0 | 0 | 0 |
| Physiological saline solution | 0 | 0 | 0 | 0 |
| S600 LED surgical motor | 0 | 0 | 0 | 0 |
| Spray heating for instruments | 0 | 0 | 0 | 0 |
| USB interface | 0 | 0 | 0 | 0 |
| Pneumatic brake for arm system | - | 0 | - | 0 |
| Tray holder for two norm trays | • | • | - | ٠ |
| Service table 1568 for two norm trays | - | - | 0 | - |
| Assistant element | | | | |

| Assistant | element |
|-----------|---------|
| | |

| Capacitive touch panel | ٠ | ٠ | ٠ | ٠ | |
|---|---|---|---|---|--|
| 5 instrument holders | ٠ | ٠ | • | • | |
| Spray mist suction | ٠ | ٠ | • | • | |
| Saliva extractor | ٠ | • | • | • | |
| 2. Saliva extractor | 0 | 0 | 0 | 0 | |
| Triple-function handpiece | 0 | 0 | 0 | 0 | |
| Multi-function handpiece | 0 | 0 | 0 | 0 | |
| Polymerisation handpiece Satelec Mini LED | 0 | 0 | 0 | 0 | |

Swivelling and height-adjustable • ٠ Removable instrument holder ٠ ٠ • Selective support kit ٠ . Short arm х х Device body Porcelain cuspidor bowl . . Smokey grey glass cuspidor 0 0 0 Hygiene centre . . Permanent germ reduction¹ . . Intensive germ reduction¹ . . HYDROclean (rinsing system) . DEKAmat[™] and OXYmat . . Hot water boiler 0 0 0 VACUstopp ٠ ٠ ٠ Wireless foot control 0 0 0 Supply system DVGW water block . ٠ DVGW water bottle² 0 0 0 Compact water block² 0 0 0 Connection to external device 0 0 0 Vacuum control valve 0 0 0 CENTRAmat 0 0 0 **Disposal system** External wet suction • DÜRR amalgam separator 0 0 0 DÜRR separator 0 0 0 **Operating light** KaVoLUX 540 LED 0 0 0 0 0 Light mounting post 0 Adaptor for additional devices 0 0 0 (e.g. for Intraoral X-ray) Patient communication KaVo CONNECTbase 0 0 0 CONEXIO 0 0 0 KaVo Screen One 0 0 0 KaVo Screen HD 0 0 0 KaVo ERGOcam One 0 0 0 KaVo DIAGNOcam 0 0 0

KaVo DIAGNOcam Vision Full HD

S

0

ΤM

0

Tray holder for tray support

С

0

Т

0

٠

٠

٠

Х

٠

0

.

٠

٠

.

•

0

٠

0

٠

0

0

0

0

0

•

0

0

0

0

0

0

0

0

0

0

0


0

0

0

0

Metallic paint colours



Orange Ocean blue Dental white Apple green

Upholstery colours: exclusively for KaVo uniQa



Upholstery colours



• Series equipment | O Optional equipment | x Must be selected | - Not available

¹ only in connection with the DVGW water block and the DVGW water bottle |² at a reduced price

brown metallic

colour. (Request a KaVo colour card!)

Dental Excellence in every area



Practice equipment

KaVo treatment units, treatment lights, practitioners' chairs, patient communication systems and further accessories for the dental practice.



Instruments

Dental straight and contra-angle handpieces, turbines, powder jet handpieces and small devices for all areas of application from diagnostics via prophylaxis to restoration, surgery, endodontics and instrument care and maintenance.

The products, equipment and services shown and described in this catalogue are not available in all countries. All information corresponds to the knowledge available at the time of printing. KaVo Dental GmbH assumes no responsibility for discrepancies in the colour and shape of the images, or for errors or misprints, and reserves the right to make changes to the brochures at any time. Reprinting, even in part, is only authorised with the approval of KaVo Dental GmbH.

KaVo and uniQa are registered trademarks of KaVo Dental GmbH.

